United States Military Casualties in Southeast Asia: 1957–1979

The Vietnam Veteran Memorial



Vietnam Casualties: "We honor you."

Vietnam Veterans: "Thank you and welcome home."

May 25, 2020

Compiled by Vietnam War Veteran ~David C. Wilson~





To all those valiant soldiers, sailors, airmen, Marines and Coast Guardsmen of the United States Armed Forces who made the ultimate sacrifice, who all shared a dedication to the defense of freedom, we honor you for your service. Additionally, to our men and women in uniform, past, present, and future, God bless you and thank you for your service.

To my Vietnam Veterans—WELCOME HOME!



Table of Contents

I.	Introduction	4
II.	Number and Percentage Breakdown of Total Military Casualties by Status and Casualty Type	5
III.	Number and Percentage Breakdown of Total Military Casualties by Casualty Type and Service Branch	6
IV.	Number and Percentage Breakdown of Total Military Casualties by Rank Categories and Service Branch	9
V.	Breakdown of Total Military Casualties by Rank	11
VI .	Breakdown of Total Military Casualties by Race/Ethnicity	13
VII.	Breakdown of Total Military Casualties by State	14
III.	Breakdown of Total Military Casualties by Year	15





I. Introduction

The intent of the paper is to show data on casualties that were compiled many years ago by the department of defense on the Vietnam war using charts to display these data which will enable the reader to view the magnitude of the casualties at a glance by browsing charts.

This paper depicts graphical analysis of military casualties in Southeast Asian from 1957 to about 1979. There was an addition count of 66 casualties associated with these statistics from 1980–1995. The total number of deaths by casualty used for computation in his paper is 58,178. There is variation in count floating around; nevertheless, those counts are not significantly different from the total used in this paper for all computations.

Definitions of terms:
USA—United States Army
USN—United States Navy
USAF—United States Air Force
USMC—United States Marine Corps

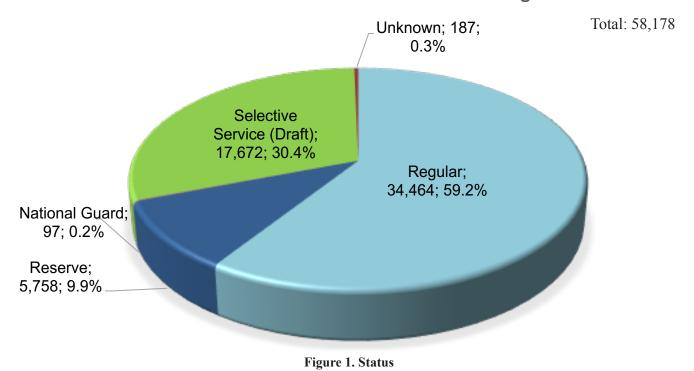
USCG—United States Coast Guard





II. Number and Percentage Breakdown of Total Military Casualties by Status and Casualty Type

TOTAL DEATHS BY STATUS: Number and Percentage



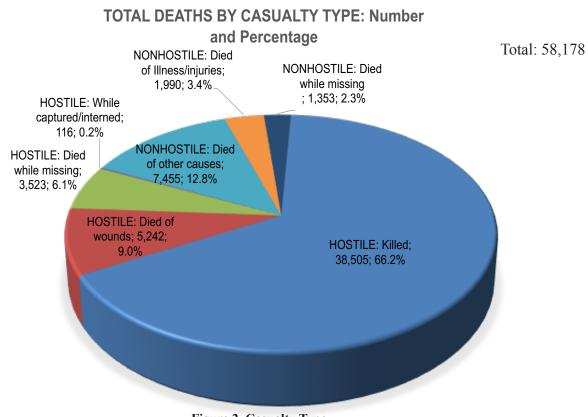




Figure 2. Casualty Type

III. Number and Percentage Breakdown of Total Military Casualties by Casualty Type and Service Branch

TOTAL DEATHS BY SERVICE: Number and Percentage

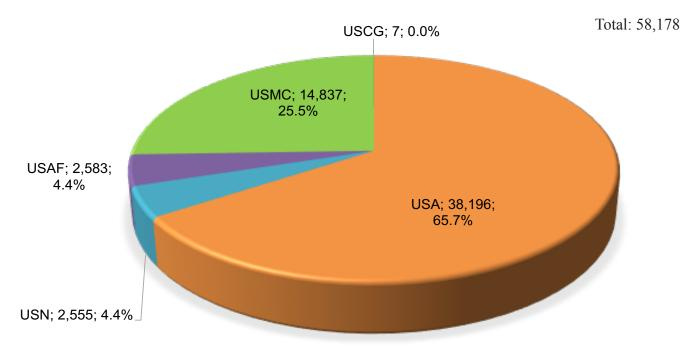
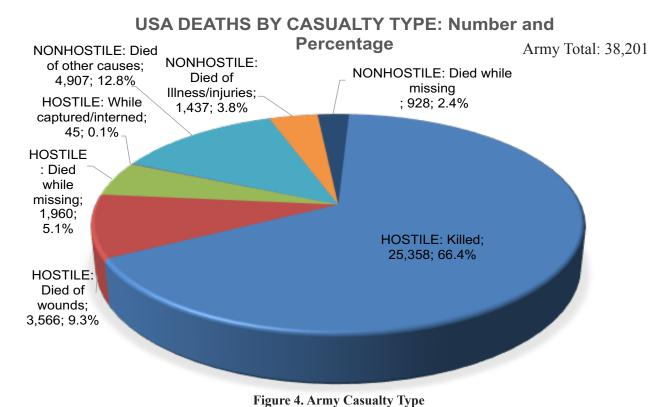


Figure 3. Service Branch



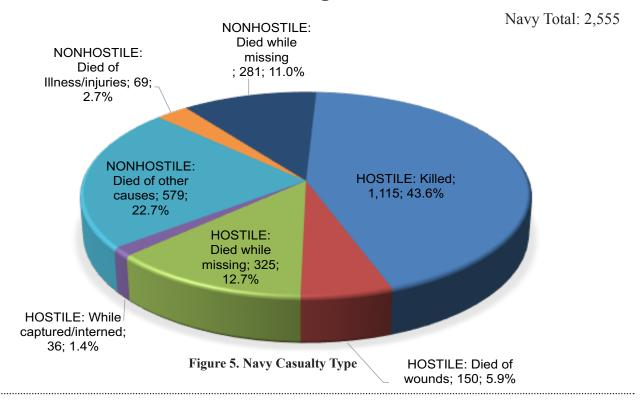
Source: The Vietnam Veterans Memorial—http://thewall-usa.com/summary.asp





III. Number and Percentage Breakdown of Total Military Casualties by Casualty Type and Service Branch, cont.

USN DEATHS BY CASUALTY TYPE: Number and Percentage



USAF DEATHS BY CASUALTY TYPE: Number and Percentage

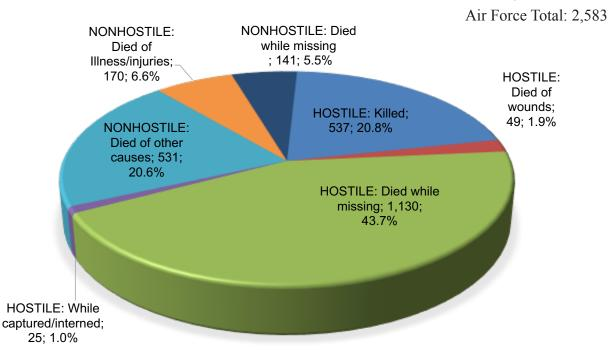
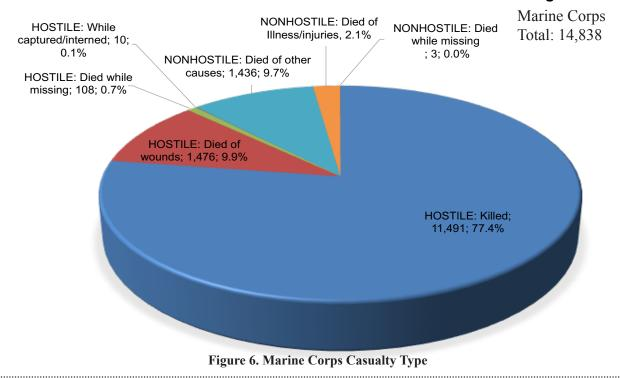


Figure 6. Air Force Casualty Type

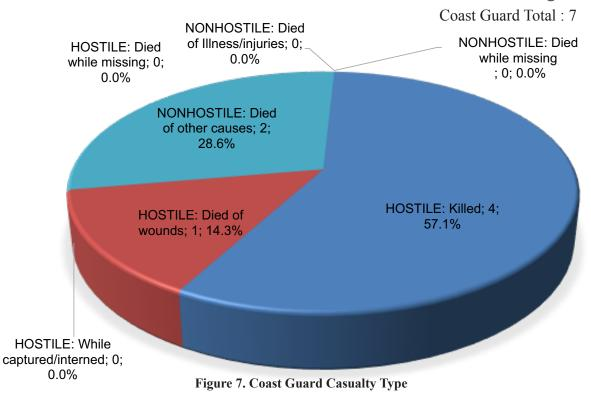


III. Number and Percentage Breakdown of Total Military Casualties by Casualty Type and Service Branch, cont.

USMC DEATHS BY CASUALTY TYPE: Number and Percentage



USCG DEATHS BY CASUALTY TYPE: Number and Percentage

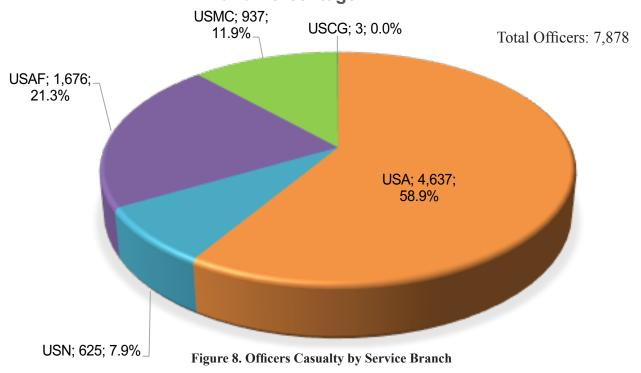






IV. Number and Percentage Breakdown of Total Military Casualties by Rank Categories and Service Branch

TOTAL DEATHS OF OFFICERS BY SERVICE: Number and Percentage



TOTAL ENLISTED DEATHS BY SERVICE: Number and Percentage

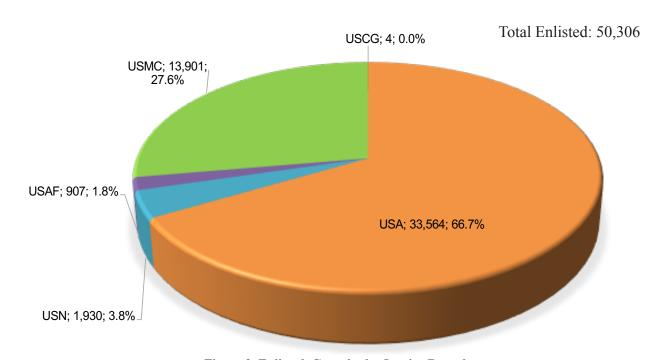


Figure 9. Enlisted Casualty by Service Branch



IV. Number and Percentage Breakdown of Total Military Casualties by Rank Categories and Service Branch, cont.

TOTAL DEATHS BY CASUALTY AND RANK CATEGORIES:

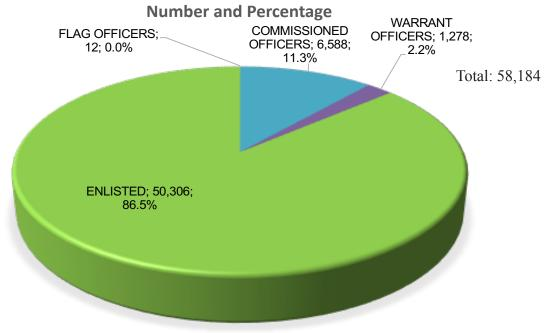


Figure 10. Total Deaths by Hierarchy

V. Breakdown of Total Military Casualties by Rank

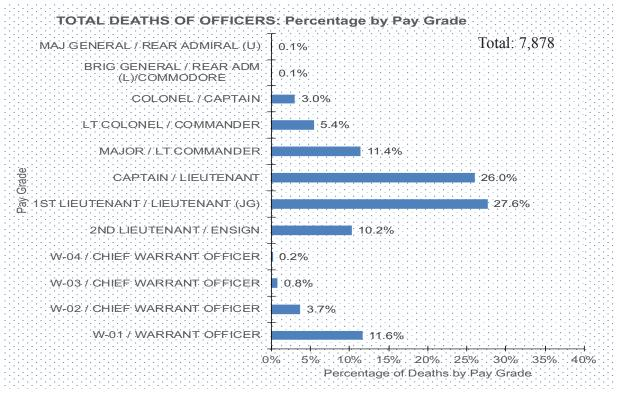


Figure 11. Breakdown of Deaths of Officers





V. Breakdown of Total Military Casualties by Rank, cont.

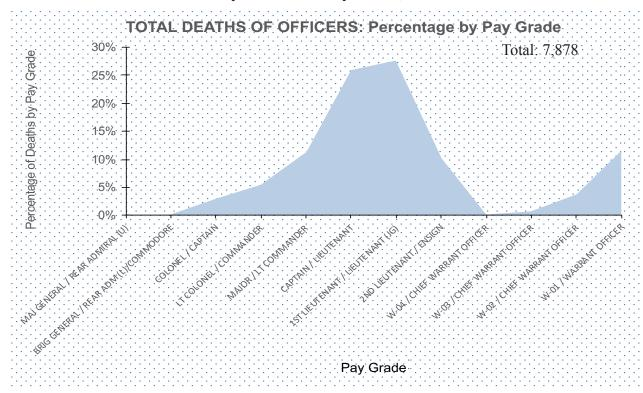


Figure 12. Breakdown of Deaths of Officers

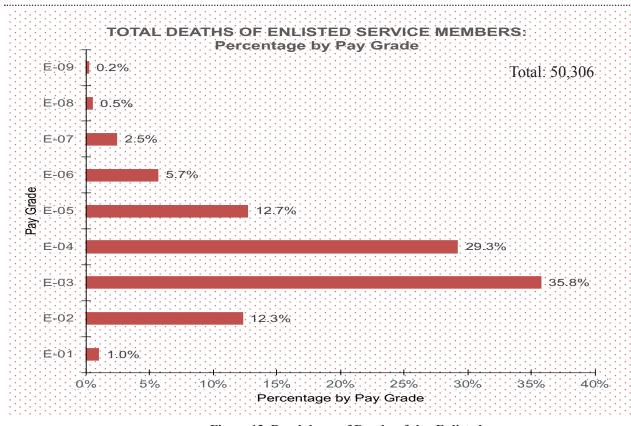
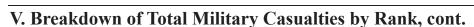


Figure 13. Breakdown of Deaths of the Enlisted





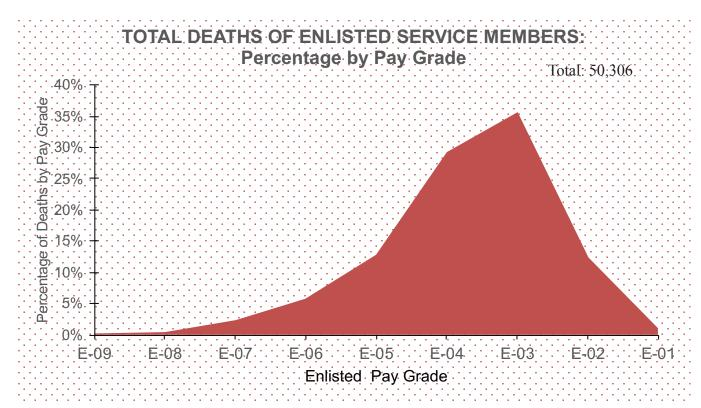


Figure 14. Breakdown of Deaths of the Enlisted

VI. Breakdown of Total Military Casualties by Race/Ethnicity TOTAL DEATHS BY RACE/ETHNICITY INDIAN; 226; 0.4% ASIAN; 115; 0.2% OTHER; 467; 0.8%

ASIAN; 115; 0.2%
OTHER; 467; 0.8%

WHITE; 50,112;
86.1%

Figure 15. Breakdown of Deaths by Race/Ethnicity
Source: The Vietnam Veterans Memorial—http://thewall-usa.com/summary.asp

WCS



VI. Breakdown of Total Military Casualties by Race/Ethnicity, cont.

TOTAL DEATHS OF OFFICERS BY RACE/ETHNICITY

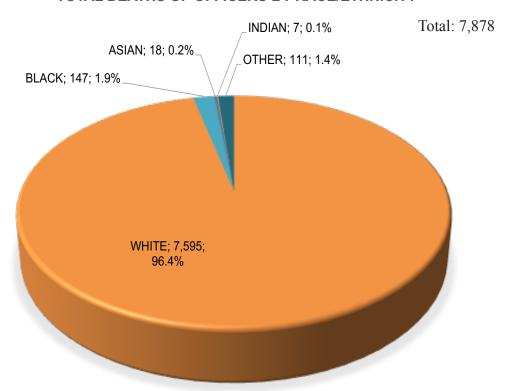


Figure 16. Breakdown of Deaths of Officers by Race/Ethnicity

TOTAL DEATHS OF ENLISTED SERVICE MEMBERS BY RACE/ETHNICITY

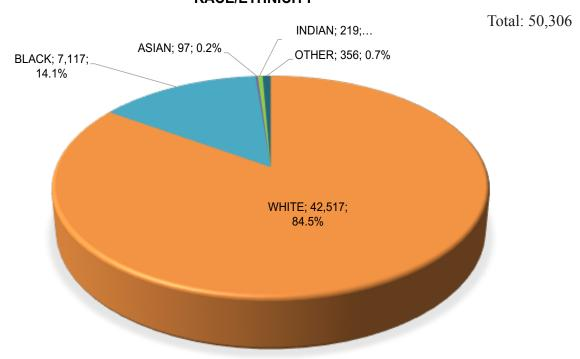


Figure 17. Breakdown of Deaths of the Enlisted by Race/Ethnicity



VII. Breakdown of Total Military Casualties by State

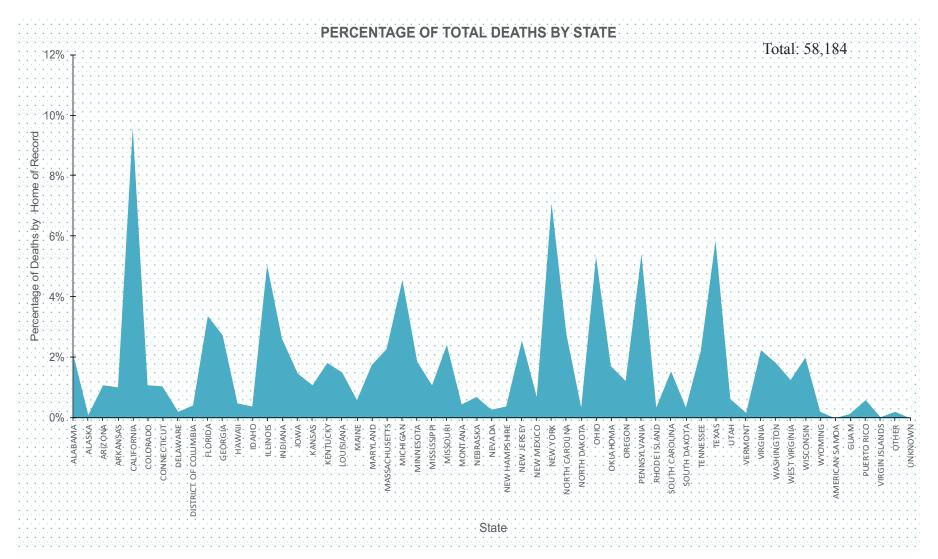


Figure 18. Breakdown of Deaths by State





VIII. Breakdown of Total Military Casualties by Year

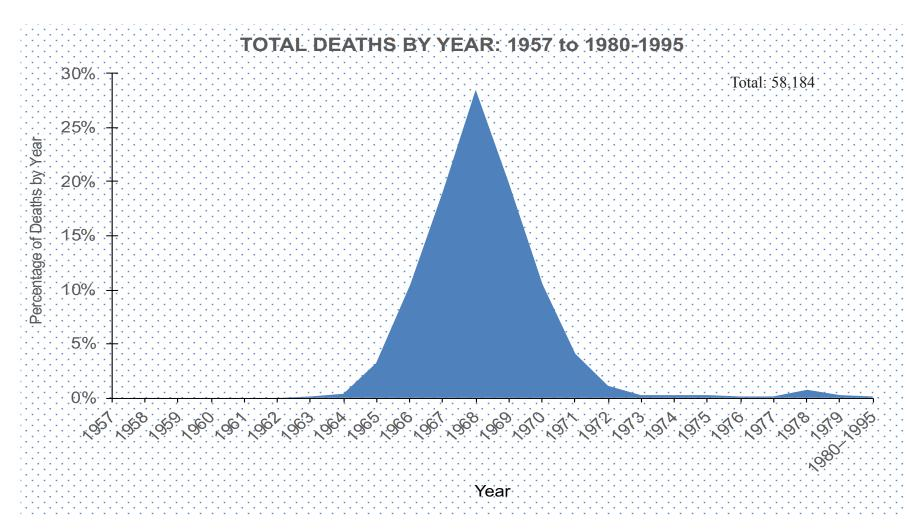


Figure 19. Breakdown of Deaths by Year





